

**Essex Square Footage** 

1470 SF

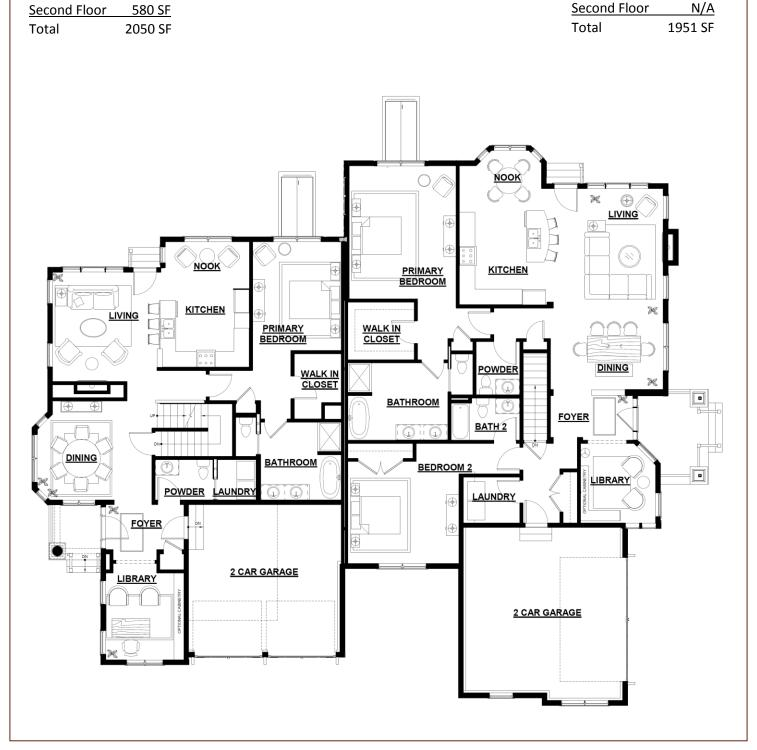
First Floor

#### ESSEX / COOLIDGE

First Floor Furnished Plan
Non-Walkout – Side Load Garage

**Coolidge Square Footage** 

First Floor 1951 SF



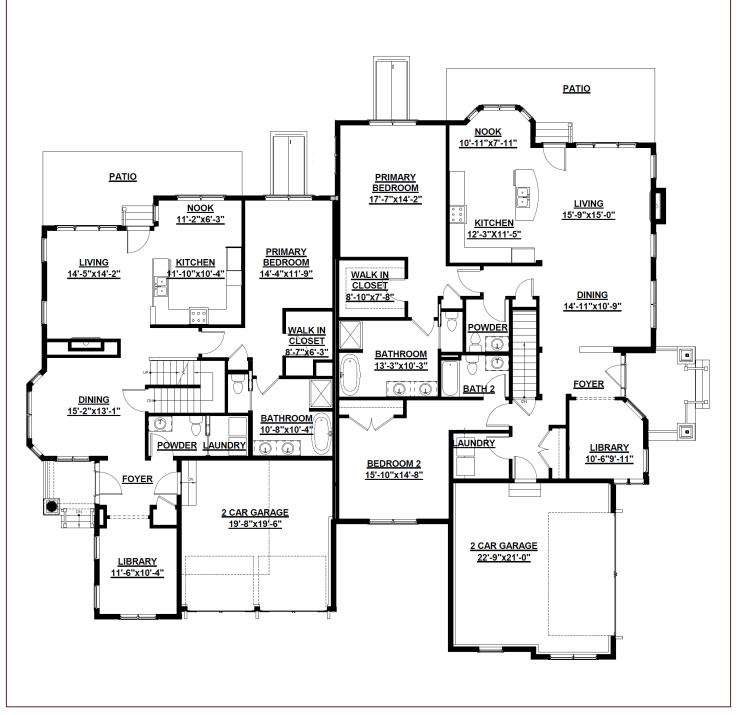


First Floor 1470 SF
Second Floor 580 SF
Total 2050 SF


First Floor Plan
Non-Walkout – Side Load Garage

First Floor 1951 SF
Second Floor N/A

Total 1951 SF









**Second Floor Furnished Plan Essex Square Footage Coolidge Square Footage** Non-Walkout - Side Load Garage 1470 SF First Floor First Floor 1951 SF Second Floor 580 SF Second Floor N/A Total 2050 SF Total 1951 SF UNFINISHED ATTIC <u>LOFT</u> BEDROOM 2



**Second Floor Plan Essex Square Footage Coolidge Square Footage** Non-Walkout - Side Load Garage 1470 SF First Floor First Floor 1951 SF Second Floor 580 SF Second Floor N/A Total 2050 SF Total 1951 SF UNFINISHED **ATTIC** <u>LOFT</u> 13'-8"x13'-1" BATH 2 BEDROOM 2 12'-4"x11'-5"



**Unfinished Basement Plan Coolidge Square Footage Essex Square Footage** Non-Walkout - Side Load Garage First Floor 1951 SF First Floor 1470 SF Second Floor 580 SF Second Floor N/A Total 1951 SF 2050 SF Total UNFINISHED BASEMENT UNFINISHED **BASEMENT** 



**Essex Square Footage** 

First Floor 1470 SF Second Floor 580 SF

Total 2050 SF

#### Elevations Non-Walkout Coolidge Side-Load Garage

**Coolidge Square Footage** 

First Floor 1951 SF Second Floor N/A

Total 1951 SF







